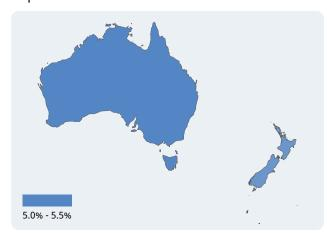
Prevalence of vision loss

Population: 30 million Countries: 2



Vision loss by age



Image: Michael Amendolia, The Fred Hollows Foundation

Categories of vision loss

69,000

38,000 Female

31,000 Male

Blindness

750,000

399,000 Female

351,000 Male

Moderate to severe

427,000

241,000 Female

186,000 Male

Mild

324,000

865,000 Female


137 000 Male

Near

The number of people with vision loss is growing

0.9million	1.6million	3.0million
1990	2020	2050
0.5 million 0.4 million	•• 0.9 million •• 0.7 million	1.7 million 1.3 million


Top five causes of blindness and moderate to severe vision loss



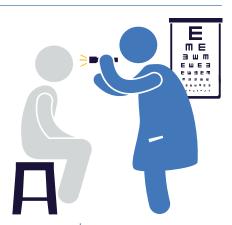












Eye care service indicators

Human resources

1,087 ophthalmologists6,437 optometrists

- allied ophthalmic personnel

National eye health

No. countries reporting: Coordinators: -

Committees: 1

Plans: 1

Data

No. countries reporting:Prevalence surveys: 1Service assessments: 1

Cataract surgeries

165,000 annually

For further information and definitions visit https://www.iapb.org/learn/vision-atlas. Data from VLEG/GBD 2020 model, via the IAPB Vision Atlas